

# 1.2 MP Smart iToF 1/3.2-inch Stacked BSI Global Shutter Depth Sensor

Product Preview

# AF0130, AF0131

**onsemi** AF0130 and AF0131 Smart Indirect Time of Flight (iToF) sensors are a 1/3.2-inch optical format, back side illuminated (BSI) CMOS global shutter depth and imaging solution. The sensors have on-chip dual laser driver controls and modulation frequencies (up to 200 MHz) as well as on-chip laser eye-safety thresholds.


The AF0130 sensor version comes with a depth processing ASIC stacked below its pixel area which calculates depth, confidence and intensity maps at high speeds from its laser modulated exposures.

The AF0131 sensor version does not come with on-chip depth processing but does come with the same performance. This sensor is for solutions which prefer their own depth calculations off-chip.

**Table 1. KEY PERFORMANCE PARAMETERS** 


| Parameter                              | Typical Value   |
|--|---|
| Optical Format                         | 1/3.2 inch (5.60 mm Diagonal,<br>4:3 Aspect Ratio)  |
| Active Pixels                          | 1280 x 960  |
| Pixel Size                             | 3.5 μm  |
| Chief Ray Angle                        | 30°   |
| Shutter Type                           | BSI Global Shutter  |
| One-Time Programmable<br>Memory (OTPM) | 3 instances of 1024 x 24 bits   |
| Input Clock Range                      | 10-30 MHz   |
| Interface                              | <ul> <li>Data: MIPI (2 Lanes, 2 Gbps/lane)</li> <li>Host Two-Wire / Four-Wire</li> <li>Laser Driver Three-Wire</li> <li>Laser Modulation: LVDS</li> </ul> |
| ADC Resolution                         | 10–11 bit   |
| Analog Gain Range                      | 1–4x gain   |
| Frame Rate                             | Mode 2.2 (Single Frequency):<br>Max 60 fps @1.2 MP,<br>Max 100 fps @VGA   |
| Read Noise                             | <5 e <sup>-</sup> with on-chip memory (C <sub>1:4</sub> )<br><3.5 e <sup>-</sup> from storage gates (SG <sub>1:2</sub> )                                  |
| Binning                                | 2x2, 4x4  |
| SNR <sub>MAX</sub>                     | TBD dB  |
| Dynamic Range                          | TBD dB  |
| Supply Voltage I/O Digital Analog      | 1.2 V, 1.8 V, 2.8 V   |
| Power Consumption (Note 1)             | 400 mW in Mode2.2 (100 MHz) @<br>30 fps and 0.35 ms exposure<br>600 mW in Mode3.2 (100+120 MHz)<br>@ 30 fps and 0.35 ms exposure                          |
| Operating Temperature                  | (-30°C < T <sub>J</sub> < +85°C)  |
| Optimal Performance Temperature        | $(0^{\circ}\text{C} < \text{T}_{\text{J}} < +60^{\circ}\text{C})$   |
| Package Options                        | - 6.06 mm x 4.84 mm 11x8 pin Ball<br>CSP package, 0.5 mm ball pitch<br>- Bare Die   |
| θJA: °C/W (Note 2)                     | 32.0  |
| θJB: °C/W                              | 10.0  |

Power consumption will increase with exposure time and modulation frequency.



ODCSP87 6.05x4.83x0.63, 0.50P CASE 570AZ

#### **MARKING DIAGRAM**



XXXX = Specific Device Code

Y = Year W = Work Week NNN = Serial Number

#### ORDERING INFORMATION

See detailed ordering and shipping information on page 2 of this data sheet.

# Non-NDA Data Sheet

**Interested in what you see?** If you would like more detailed information, please request the full version of our data sheet.

**Request Full Data Sheet** 

θJA is dependent on the customer module design and should not be used for calculating junction temperature.

## AF0130, AF0131

#### **Features**

- 1.2 MP CMOS Smart iToF Sensor with Advanced
   3.5 μm Pixel Stacked BSI Technology
- Superior Low-Light and Ambient-Light Performance
- Enhanced NIR Response at 850 nm and 940 nm Wavelength (QE > 40%)
- Dual Laser (Frequency) Operation for Increased Depth Range (Disambiguation) in VGA Resolution
- Low Voltage Differential Signal (LVDS) Driver for Modulation Control of 2 Lasers up to 200 MHz
- Two or Four-Wire Serial Interface for Register Access
- 2 Gbps/Lane, 2-lane MIPI CSI-2 D-PHY Data Interface
- Laser Eye Safety Monitoring
- Three Output Mode: RAW, Data Reduction (DR), Integrated Depth Processing (DP)
- Phase and Pulsed (Hybrid) Modulation Support
- Simultaneous Depth, Confidence and Grayscale Output
- Horizontal and Vertical Mirroring, Windowing and Pixel Binning
- Context State Machine with 64 Programmable Contexts

- Automatic Exposure Control (AEC)
- Pixel Identification & Correction (PDI & PDC)
- Multi Camera and Interference Mitigation
- Reduced Motion Artefacts due to Decoupling between Integration and Readout
- Hardware Trigger Control
- On-Chip Mean and Histogram Statistics for Smart Control
- On-Chip Temperature Sensor
- These Devices are Pb-Free and RoHS Compliant

#### **Applications**

- Computing
- Drones, Robotics & Automation
- Metrology
- Machine Vision
- Future Retail & Intelligent Logistics
- Security & Access Control
- Virtual or Augmented Reality
- 3D Modeling

#### **Table 2. ORDERING INFORMATION - PART**

| Part Number            | Product Description   | On-chip Depth Processing | Protective Film |
|------------------------|---|--------------------------|-----------------|
| AF0130CS1M30SMKA1-CP-E | AF0130 REV2 Engineering Samples (AF0131 + Depth, Confidence & Visual) | yes                      | yes             |
| AF0131CS1M30SMKA1-CP-E | AF0131 REV2 Engineering Samples (RAW, DR, 1.2 MP, 30° CRA)            | no                       | yes             |
| AF0130CS1M30SMKA1-CR-E | AF0130 REV2 Engineering Samples (AF0131 + Depth, Confidence & Visual) | yes                      | no              |
| AF0131CS1M30SMKA1-CR-E | AF0131 REV2 Engineering Samples (RAW, DR, 1.2 MP, 30° CRA)            | no                       | no              |

#### Table 3. ORDERING INFORMATION - EVALUATION BOARD

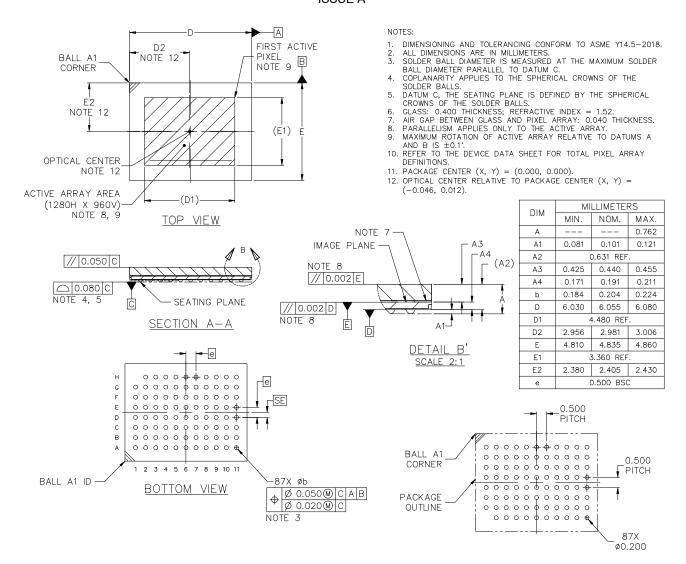
| Part Number             | Product Description   |
|-------------------------|---|
| AF0130CSSM30SMKAH3-GEVK | AF0130 Sensor Headboard + Lens (940nm filter, 65° HFOV)       |
| AGBENECS-GEVK           | Laser Headboard<br>(4 VCSEL's, 60° HFOI)                      |
| AGB1N0CS-GEVK           | Demo 3 Board (FPGA Base Board including USB Cable and Tripod) |

## AF0130, AF0131

#### PACKAGE DIMENSIONS

### ODCSP87 6.05x4.83x0.63, 0.50P

CASE 570AZ ISSUE A



# RECOMMENDED MOUNTING FOOTPRINT\*

\*FOR ADDITIONAL INFORMATION ON OUR Pb-FREE STRATEGY AND SOLDERING DETAILS, PLEASE DOWNLOAD THE ONSEMI SOLDERING AND MOUNTING TECHNIQUES REFERENCE MANUAL, SOLDERRM/D.

onsemi, Onsemi, and other names, marks, and brands are registered and/or common law trademarks of Semiconductor Components Industries, LLC dba "onsemi" or its affiliates and/or subsidiaries in the United States and/or other countries. onsemi owns the rights to a number of patents, trademarks, copyrights, trade secrets, and other intellectual property. A listing of onsemi's product/patent coverage may be accessed at <a href="www.onsemi.com/site/pdf/Patent-Marking.pdf">www.onsemi.com/site/pdf/Patent-Marking.pdf</a>. Onsemi reserves the right to make changes at any time to any products or information herein, without notice. The information herein is provided "as-is" and onsemi makes no warranty, representation or guarantee regarding the accuracy of the information, product features, availability, functionality, or suitability of its products for any particular purpose, nor does onsemi assume any liability arising out of the application or use of any product or circuit, and specifically disclaims any and all liability, including without limitation special, consequential or incidental damages. Buyer is responsible for its products and applications using onsemi products, including compliance with all laws, regulations and safety requirements or standards, regardless of any support or applications information provided by onsemi. "Typical" parameters which may be provided in onsemi data sheets and/or specifications can and do vary in different applications and actual performance may vary over time. All operating parameters, including "Typicals" must be validated for each customer application by customer's technical experts. onsemi does not convey any license under any of its intellectual property rights nor the rights of others. onsemi products are not designed, intended, or authorized for use as a critical component in life support systems or any FDA class 3 medical devices with a same or similar classification in a foreign jurisdiction or any devices intended for implantation in the human body. Should Buyer purchase

#### ADDITIONAL INFORMATION

**TECHNICAL PUBLICATIONS:** 

 $\textbf{Technical Library:} \ \underline{www.onsemi.com/design/resources/technical-documentation}$ 

onsemi Website: www.onsemi.com

ONLINE SUPPORT: www.onsemi.com/support

For additional information, please contact your local Sales Representative at

www.onsemi.com/support/sales